

Consolidated Financial Highlights for the First Quarter of FY2014

(From April 1, 2014 to June 30, 2014)



NIHON KOHDEN CORPORATION

(Ticker Code: 6849)

July 31, 2014



1) Consolidated Financial Results for the 1st Quarter of FY2014

(Amounts of less than ¥1 million are rounded down)

	FY2013 1Q	FY2014 1Q	YoY (%)
Net Sales	30,415	30,982	1.9
Domestic Sales	24,310	23,700	-2.5
Overseas Sales	6,105	7,282	19.3
Operating Income	1,552	1,051	-32.2
Ordinary Income	2,010	971	-51.7
Net Income	1,316	539	-59.0

Average Exchange Rate	(2013/6)	(2014/6)
1 US Dollar	¥96.9	¥102.4
1 EURO	¥127.1	¥140.4

+12% on a local currency basis	S
--	---

FY2013 1Q FY2014 1Q Gross Margin Ratio:

 $49.9\% \rightarrow 50.7\%$

SG&A Ratio: $44.8\% \rightarrow 47.3\%$

Foreign exchange gains or losses:

FY2013 1Q

FY2014 1Q

¥292 mil gains → ¥204 mil losses



2) Highlights of FY2014 1Q

Net Sales: +1.9%

- **Japan**: Sales of consumables and services increased steadily, but sales of medical devices decreased as a reaction to the temporary increase in demand ahead of the consumption tax hike.
- International: Sales increased across all product categories, posting especially strong growth in Patient Monitors.

Operating Income: -32.2%

 SG&A expenses increased mainly due to the enhancement of human resources.

Ordinary Income: -51.7%

•Foreign exchange losses were recorded compared to foreign exchange gains in the first quarter of FY2013.



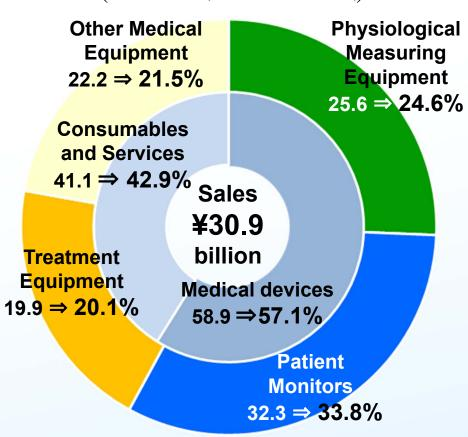
3) Sales by Product Category

(Sales, millions of yen)

	FY2013 1Q	FY2014 1Q	YoY (%)
Physiological Measuring Equipment	7,799	7,632	-2.1
Patient Monitors	9,826	10,471	6.6
Treatment Equipment	6,044	6,221	2.9
Other Medical Equipment	6,745	6,657	-1.3
Total Sales	30,415	30,982	1.9
(Reference)			
Consumables and Services	12,503	13,300	6.4

Sales composition by product category

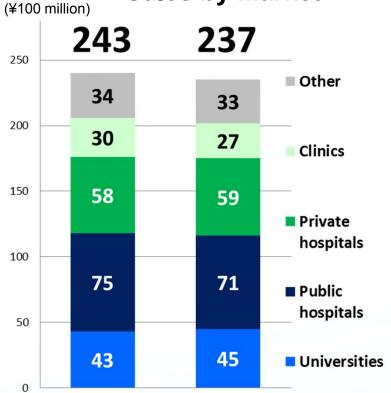
 $(FY2013 1Q \Rightarrow FY2014 1Q)$





4) Domestic Sales

Sales by Market



FY2014 1Q

FY2013 1Q

Sales by Product Category

(Sales, millions of yen)

	FY2013 1Q	FY2014 1Q	YoY (%)
Physiological Measuring Equipment	6,280	5,933	-5.5
Patient Monitors	7,255	7,087	-2.3
Treatment Equipment	4,838	4,861	0.5
Other Medical Equipment	5,935	5,818	-2.0
Total Sales	24,310	23,700	-2.5

(Markets) Sales in the university and private hospital market showed steady growth, while sales in the public hospital and clinic market were weak.

(Products) Physiological Measuring Equipment: Sales of polygraphs for cath labs increased. Sales of EEGs, ECGs, and diagnostic information system were weak.

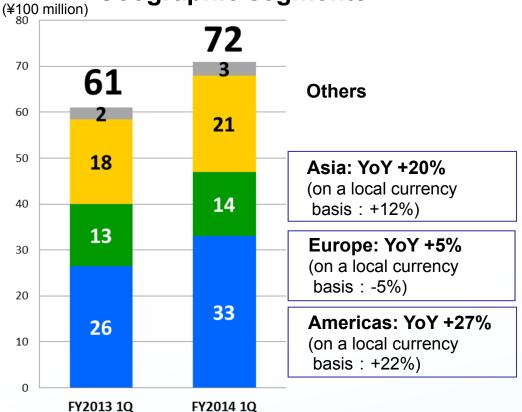
Patient Monitors: Sales of consumables and services increased favorably. Sales of clinical Information system decreased. **Treatment Equipment:** Sales of defibrillators and pacemakers increased favorably. Sales of AEDs decreased slightly, although the number of unit sales increased.

Other Medical Equipment: Sales of hematology instruments and locally purchased products decreased.



5) Overseas Sales

Geographic segments



Percentage of overseas sales to consolidated sales

FY2013 1Q	FY2014 1Q
20.1%	23.5%

Sales by Product Category

(Sales, millions of yen)

	FY2013 1Q	FY2014 1Q	YoY (%)
Physiological Measuring Equipment	1,518	1,698	11.9
Patient Monitors	2,571	3,384	31.6
Treatment Equipment	1,205	1,359	12.8
Other Medical Equipment	809	839	3.6
Total Sales	6,105	7,282	19.3

+12% on a local currency basis

(Region) Americas: Sales in the U.S. and Latin America showed strong growth.

Europe: Sales in Russia and Turkey were weak, although demands in Western Europe recovered.

Asia: Sales in Southeast Asia, India and the Middle East showed strong growth. Sales in China were weak.

[Products] Physiological Measuring Equipment: Sales of EEGs increased favorably in the Americas and Asia.

Patient Monitors: Sales in all areas increased favorably, posting especially strong growth in the Americas and Asia.

Treatment Equipment: Sales of AEDs increased favorably in all areas.

Other Medical Equipment: Sales of hematology analyzers increased favorably in Asia.



6) Topics

European Society of Anaesthesiology in June 2014 Promote Nihon Kohden value added products

Exhibit new products



High-end bedside monitor



Transport monitor



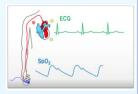
Host es CCO symposium

- Speakers were doctors from Japan, Germany, France and Russia.
- Programs related to esCCO monitoring in OR and ICU.



esCCO[™] (**es**timated **C**ontinuous **C**ardiac **O**utput)

New technology to calculate cardiac output continuously and noninvasively, using ECG and SpO₂.



- Available in Europe and certain emerging countries
- Prepare for FDA and PMDA approval



7) Depreciation & R&D Costs

(Millions of yen)

	FY2013 1Q	FY2014 1Q	Change	FY2013 Actual	FY2014 Plan
Depreciation	663	753	90	3,103	3,900
R&D Costs	1,430	1,309	-121	7,108	7,200

FY2014 Capital Investments Plan:

Molds for new products, products for demonstration, ERP System, renovation of new production facility (¥0.7 billion), and establishment of new R&D facility (¥1.1 billion)



8) Forecast for FY2014

(Billions of yen)

	FY2013	3 Acutal	FY2014 Forecast			
	First Half	Full Year	First Half	YoY (%)	Full Year	YoY (%)
Net Sales	67.1	153.1	72.0	7.2	160.0	4.4
Domestic Sales	53.2	120.4	_	_	123.3	2.4
Overseas Sales	13.8	32.7	_	_	36.7	12.1
Operating Income	5.2	17.5	5.4	1.9	18.0	2.6
Ordinary Income	5.7	18.9	5.4	-6.7	18.0	-5.3
Net Income	3.4	12.3	3.4	-1.8	11.5	-6.9
Percentage of Overseas Sales	20.7%	21.4%		22.9%		
Average Exchange Rate						
1 US Dollar	¥97.6	¥99.8	_		¥100	
1 EURO	¥128.4	¥134.3		_	¥138	



(Ref.) Consolidated Forecast for FY2014 by Product Category

(Millions of yen)

	FY2013 Actual	FY2014 Forecast	YoY (%)
Physiological Measuring Equipment	36,654	38,900	6.1
Patient Monitors	50,864	54,250	6.7
Treatment Equipment	28,401	30,500	7.4
Other Medical Equipment	37,273	36,350	-2.5
Total	153,194	160,000	4.4
(Reference)			
Consumables and Services	56,072	58,800	4.9



Disclaimer:

Contents described in this document are based on the Company's best judgments at the time it was prepared and do not constitute a guarantee or promise that the Company will achieve its numerical targets or implement the measures.